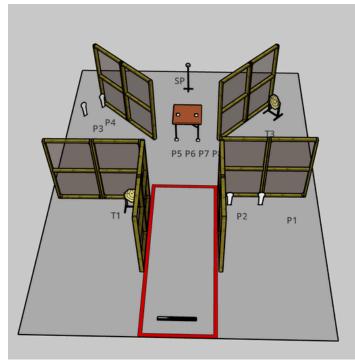
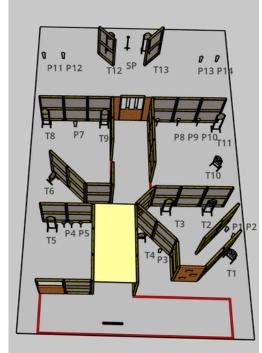


Stage Number	Stage 1		
Stage Designer	нкрѕ		
Course Type	Short		
Targets	IPSC Action Air Paper Target: 4 IPSC Action Air Mini Popper: 4 1 Stop Plate: 1		
Number of Projectiles to be scored	12 Projectiles		
Handgun Ready Condition			
Starting Position	Starting anywhere within the designated area		
Time Start	Audible		
Time End	Stop Plate (SP)		
Procedure	After start signal, engage all targets within the designated area Swing targets (T2 & T3) are activated by P3		

Remark

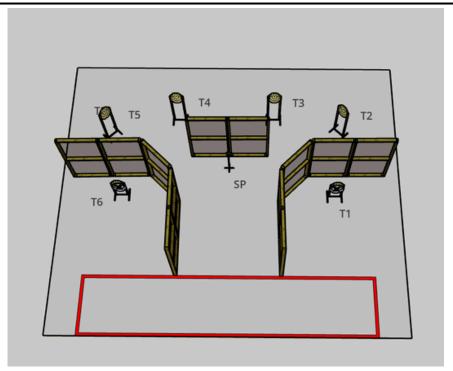


Stage Number	Stage 2	
Stage Designer	нкрѕ	
Course Type	Short	
Targets	IPSC Action Air Paper Target: 2 IPSC Action Air Mini Popper: 4 IPSC Action Air Falling Plate: 4 1 Stop Plate: 1	
Number of Projectiles to be scored	12 Projectiles	
Handgun Ready Condition		
Starting Position	Heels touching marks	
Time Start	Audible	
Time End	Stop Plate (SP)	
Procedure	After start signal, engage all targets within the designated area	

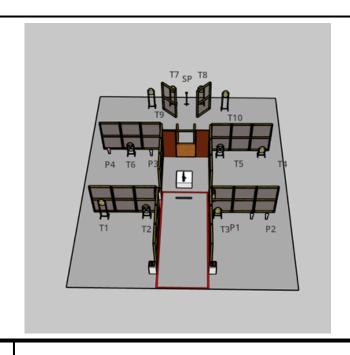


Stage Number	Stage 3		
Stage Designer	НКРЅ		
Course Type	Long		
Targets	IPSC Action Air Paper Target: 12 IPSC Action Air Mini Popper: 8 IPSC Action Air Falling Plate: 6 No Shoot: 3 1 Stop Plate: 1		
Number of Projectiles to be scored	38 Projectiles		
Handgun Ready Condition			
Starting Position	Heels touching marks		
Time Start	Audible		
Time End	Stop Plate (SP)		
Procedure	After start signal, engage all the targets within the designated area		

Remark



	T1
Stage Number	Stage 4
Stage Designer	нкрѕ
Course Type	Short
Targets	IPSC Action Air Paper Target: 6 No Shoot: 2 1 Stop Plate: 1
Number of Projectiles to be scored	12 Projectiles
Handgun Ready Condition	Gun empty and chamber empty
Starting Position	Starting anywhere within the designated area
Time Start	Audible
Time End	Stop Plate (SP)
Procedure	After start signal, engage all the targets within the designated area Mandatory reload before engaging stop plate
Remark	



Stage Number	Stage 5		
Stage Designer	HKPS	314	
		10%	

IPSC Action Air I	Paper Target: 10
IPSC Action Air I	Mini Popper: 4

IPSC Action Air Mini Popper: 4 No Shoot: 3 1 Stop Plate: 1

24 Projectiles
----------------

Medium

Gun empty and chamber empty Gun flat in the specified box All mags flat in the other boxes

Heels touching marks

**Audible** 

Stop Plate (SP)

Procedure After start signal, engage all the targets within the designated area

Remark

**Course Type** 

**Targets** 

Number of Projectiles to be scored

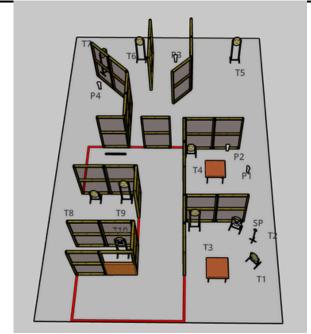
**Handgun Ready Condition** 

**Starting Position** 

**Time Start** 

Time End

ı.



Stage Number	Stage 6		
Stage Designer	НКРЅ		
Course Type	Medium		
Targets	IPSC Action Air Paper Target: 10 IPSC Action Air Mini Popper: 4 No Shoot: 2 1 Stop Plate: 1		
Number of Projectiles to be scored	24 Projectiles		
Handgun Ready Condition			
Starting Position	Heels touching marks		
Time Start	Audible		
Time End	Stop Plate (SP)		
Procedure	After start signal, engage all the targets within the designated area		

Remark